# Genie® ZX™-135/70

## **Specifications**

Models	ZX-13	ZX-135/70	
Measurements	US	Metric	
Working height max. <sup>(1)</sup>	141 ft	43.15 m	
Platform height max.	135 ft	41.15 m	
Horizontal reach max riser extended	59 ft 2 in	18.03 m	
Horizontal reach max riser retracted	69 ft 9 in	21.26 m	
Up and over clearance max riser extended	75 ft 6 in	23.01 m	
Up and over clearance max riser retracted	32 ft 6 in	9.91 m	
Below ground reach	19 ft 3 in	5.87 m	
Platform length	3 ft/2 ft 6 in	0.91 m/0.76 m	
B Platform width	8 ft/6 ft	2.44 m/1.83 m	
• Height - stowed (tires)	10 ft 1.5 in	3.09 m	
Length - stowed (tires)	42 ft 5 in	12.93 m	
Width (axles retracted)	8ft 2in	2.49 m	
Width (axles extended)	12 ft 11 in	3.94 m	
Wheelbase (axles retracted)	13 ft 6 in	4.11 m	
Wheelbase (axles extended)	13 ft 6 in	4.11 m	
G Ground clearance - center	1 ft 3 in	0.38 m	

### **Productivity**

Troudouvity		
Lift capacity max unrestricted	600 lb	272 kg
Platform rotation	160	0
Jib length	12/20ft	3.66/6.10 m
Vertical jib rotation	110	0
Turntable rotation	360°	
Drive speed - stowed(2)	3.0 mph	4.8 km/h
Drive speed - raised	0.68 mph	1.1 km/h
Gradeability - stowed <sup>(2)</sup>	45 9	<b>/</b> o
Tilt sensor activation (front to back/side to side)	4.5°/4.5°	
Turning radius - inside/outside (axle retracted)	26 ft 4 in/32 ft 8 in	8.03 m/9.96 m
Turning radius - inside/outside (axle extended)	9ft 6in/20ft 3in	2.90 m/6.17 m
Tires (foam-filled)	445 D50	)/710

## **Power**

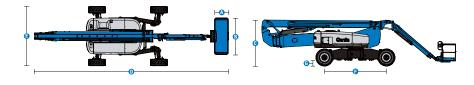
Power	Dies	el
Auxiliary power unit	12V I	DC
Hydraulic tank capacity	65 gal	246.1 L
Fuel tank capacity	40 gal	151 L

## Weight(3) and Floor Loading(4)

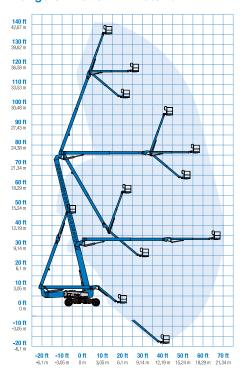
Weight (tires)	46,500 lb	21,092 kg
Tire contact pressure	130 psi	896 kPa
Occupied floor pressure (tires)	209 psf	9.99 kPa

#### **Sound and Vibration Levels**

Sound Pressure level (ground workstation)	85 d l	BA
Sound Pressure level (platform workstation)	74 dE	BA
Vibrations	8ft 2in/s <sup>2</sup>	2.5 m/s <sup>2</sup>



## Range of motion ZX-135/70



<sup>(</sup>a) Gradeability applies to utiliting of isolees and may vary depending on options and machine configurations. See operator's manual for details regarding slope ratings.

(3) Weight refers to standard configuration and may vary depending on options and/or country standards.

(4) Floor loading information is approximate and may vary depending on options and machine configurations. It should be used only with adequate safety factors.



<sup>(1)</sup> The metric equivalent of working height adds 2m to platform height. The imperial equivalent adds 6ft to platform height.
(2) Gradeability applies to driving on slopes and may vary depending on options and machine configurations.

## Genie® ZX™-135/70

## **SKU:** Standard Model

• ZX135001Cl0005: ZX-135/70, Stage IIIA, 220V, 4WD

• ZX135001CV0003: ZX-135/70, 110V, 4WD

• **ZX135001CV0004:** ZX-135/70, 220V, 4WD

\* Build to Order

#### SKU: Standard Model

- ZX135001CV0002: ZX-135/70, 110V, 3kW Generator, 4WD
- ZX135001CV0001: ZX-135/70, Stage V, 3kW Generator, 4WD

■ S ■ S+	Standard Standard +
■ Bt0	Build to Order
~	Standard Features
0	Options










20ft/6.10m Jib-Extend



#### Genie Genuine Accessories(1)

- Lift Tools Productivity Tools
- Lift Connect Telematics
- Tech Pro Link Handheld Device

(1) More accessories available from Genie Genuine Parts.

Product specifications are subject to change without notice or obligation. Photographs and/or drawings herein are for illustrative purposes only. Refer to the appropriate Operator's Manual for instructions on proper equipment use. Failure to follow instructions in the Operator's Manual may result in serious injury or death. The only warranty applicable to our equipment is the standard written warranty applicable to the particular product and sale and we make no other warranty, express or implied. Products and services listed may be trademarks, service marks or trade names of Terex Corporation and/or their subsidiaries in the USA and many other countries. Terex, Genie, Quality By Design, Xtra Capacity, Lift Power, Lift Guard, Lift Tools, Lift Connect and Tech Pro Link are registered trademarks of Terex Corporation or its subsidiaries.

74 hp, 55 kW, Deutz TD2011, Turbo Diesel, T4i/Stage IIIA 74 hp, 55 kW, Deutz TCD2.2L, Turbo Diesel, Stage V Cold weather package Cold weather package Diesel air intake pre-cleaner Diesel catalytic scrubber muffler (T4i/Stage IIIA) Positive air shutdown system Anti-restart engine protection Auto engine fault shutdown Auxiliary power unit Engine gauge display 6ft/1.83m dual-entry platform with side swing gate 8ft/2.44m tri-entry platform with side swing gate Power to platform, no RCB0 Power to platform with RCB0	V O O O V V V V V V V V V V V V V V V V	
74 hp, 55 kW, Deutz TCD2.2L, Turbo Diesel, Stage V  Cold weather package  Cold weather package  Diesel air intake pre-cleaner  Diesel catalytic scrubber muffler (T4i/Stage IIIA)  Positive air shutdown system  Anti-restart engine protection  Auto engine fault shutdown  Auxiliary power unit  Engine gauge display  6ft/1.83m dual-entry platform with side swing gate  8ft/2.44m tri-entry platform with side swing gate	0 0 V V	
Cold weather package Cold weather package Diesel air intake pre-cleaner Diesel catalytic scrubber muffler (T4i/Stage IIIA) Positive air shutdown system Anti-restart engine protection Auto engine fault shutdown Auxiliary power unit Engine gauge display  6ft/1.83m dual-entry platform with side swing gate 8ft/2.44m tri-entry platform with side swing gate  V Power to platform, no RCBO	0 0 V V	
Cold weather package Diesel air intake pre-cleaner Diesel catalytic scrubber muffler (T4i/Stage IIIA) Positive air shutdown system Anti-restart engine protection Auto engine fault shutdown Auxiliary power unit Engine gauge display  6ft/1.83m dual-entry platform with side swing gate 8ft/2.44m tri-entry platform with side swing gate  V Power to platform, no RCBO	V V V	
Diesel air intake pre-cleaner  Diesel catalytic scrubber muffler (T4i/Stage IIIA)  Positive air shutdown system  Anti-restart engine protection  Auto engine fault shutdown  Auxiliary power unit  Engine gauge display  6ft/1.83m dual-entry platform with side swing gate  8ft/2.44m tri-entry platform with side swing gate  Power to platform, no RCBO	V V V	
Diesel catalytic scrubber muffler (T4i/Stage IIIA)  Positive air shutdown system  Anti-restart engine protection  Auto engine fault shutdown  Auxiliary power unit  Engine gauge display  6ft/1.83m dual-entry platform with side swing gate  8ft/2.44m tri-entry platform with side swing gate  V  Power to platform, no RCBO	V V V	0 0 0
Positive air shutdown system  Anti-restart engine protection  Auto engine fault shutdown  Auxiliary power unit  Engine gauge display  6ft/1.83m dual-entry platform with side swing gate  8ft/2.44m tri-entry platform with side swing gate  Power to platform, no RCBO	V V V	0 V V
Anti-restart engine protection  Auto engine fault shutdown  Auxiliary power unit  Engine gauge display  6ft/1.83m dual-entry platform with side swing gate  8ft/2.44m tri-entry platform with side swing gate  Power to platform, no RCBO	V V V	V V V
Auto engine fault shutdown  Auxiliary power unit  Engine gauge display  6ft/1.83m dual-entry platform with side swing gate  8ft/2.44m tri-entry platform with side swing gate  Power to platform, no RCBO	V V V	V V
Auxiliary power unit Engine gauge display  6ft/1.83m dual-entry platform with side swing gate  8ft/2.44m tri-entry platform with side swing gate  Power to platform, no RCBO	V V	V V
Engine gauge display  6ft/1.83m dual-entry platform with side swing gate  8ft/2.44m tri-entry platform with side swing gate  Power to platform, no RCBO	V	0
6ft/1.83m dual-entry platform with side swing gate 8ft/2.44m tri-entry platform with side swing gate Power to platform, no RCBO	V	0
8ft/2.44m tri-entry platform with side swing gate Power to platform, no RCBO		
Power to platform, no RCBO		
,		V
,	V	V
	0	0
Dual axis joystick steering		0
	1	-
		0
		_
		C
		0
•		V
21110 Unidado Official	-	V
		V
		V
		V
•	-	V
		V
		V
01	V	V
Telescoping riser for up and over	V	V
Travel alarm package: flashing beacons, descent, travel and tilt alarms	V	V
Lift Connect Telematics	1	V
0 10		0
		~
0 /		
	$\cup$	
		C
		V
		V
	V	V
Hour meter 🗸	V	v
Hydraulic oil cooler	V	V
Mini XChassis extendable axles	V	V
	Air line to platform  Control box covers  Lift Guard Full Mesh panels  Light Package: drive and work lights  Platform auxiliary top rail  3kW AC Generator, 110V/50Hz  3kW AC Generator, 220V/50Hz  AC Power cord to platform  Drive enable system  Horn  Jib Extend 12-20ft/3.66-6.10m  Lift Guard Contact Alarm  Lift Tools Work Tray  Platform load sense system  Proportional controls  Self-leveling platform  Telescoping riser for up and over  Travel alarm package: flashing beacons, descent, travel and tilt alarms  Lift Connect Telematics  Lift Connect Telematics  Lift Connect with Access Manager upgrade  Eco32 biodegradable hydraulic oil  Rough terrain, foam-filled tires  Chassis tilt lift function cut-out  Deluxe hostile environment kit  Hostile environment kit  2 speed wheel motors  4 wheel high angle steer  Chassis tilt drive function cut-out  Hour meter  Hydraulic oil cooler	Air line to platform  Control box covers  Lift Guard Full Mesh panels  Lift Guard Half Mesh panels  Light Package: drive and work lights  Platform auxiliary top rail  3kW AC Generator, 110V/50Hz  3kW AC Generator, 220V/50Hz  AC Power cord to platform  Drive enable system  Horn  Jib Extend 12-20ft/3.66-6.10m  Lift Guard Contact Alarm  Lift Tools Work Tray  Platform load sense system  Proportional controls  Self-leveling platform  Zelf-leveling platform  Lift Connect Telematics  Lift Connect Telematics  Lift Connect with Access Manager upgrade  Eco32 biodegradable hydraulic oil  Rough terrain, foam-filled tires  Chassis tilt lift function cut-out  Deluxe hostile environment kit  Hostile environment kit  Hostile environment kit  Hostile environment kit  A wheel high angle steer  Chassis tilt drive function cut-out  Hour meter  Hydraulic oil cooler  Mini XChassis extendable axles

